Announcement

Anastasia Dyubaylo · Nov 17, 2022

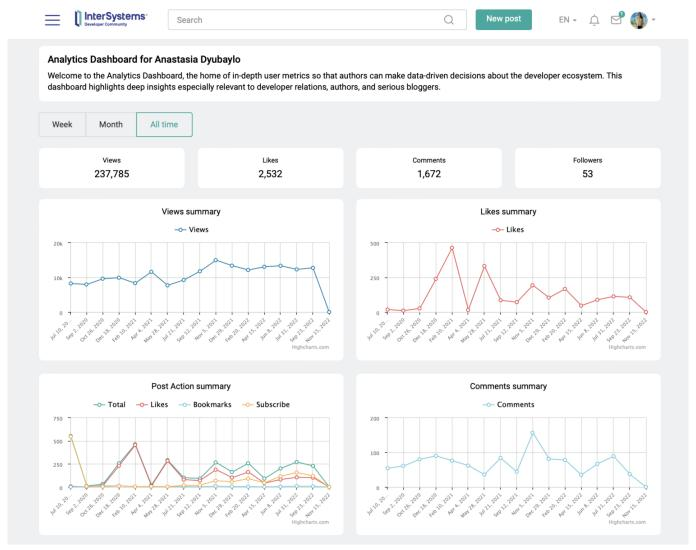
## New Online Analytics Dashboard for Community Members!

Hi Developers,

We're super excited to share with you the new awesome functionality of the Online Analytics Dashboard for every Community member

From now on, you can see your own detailed statistics for the current week, month, and all time, including:

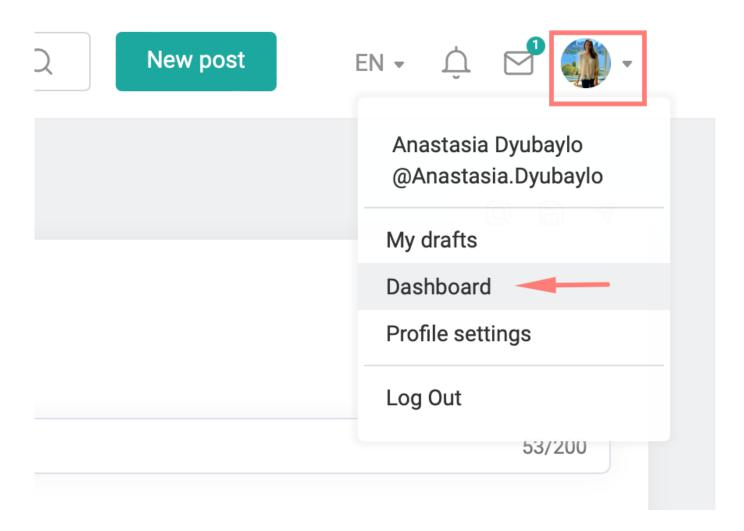
- number of views, likes, comments, followers
- timeline graphics of views, likes, actions with your posts, comments
- · a table containing info about views, comments, and likes for your every post



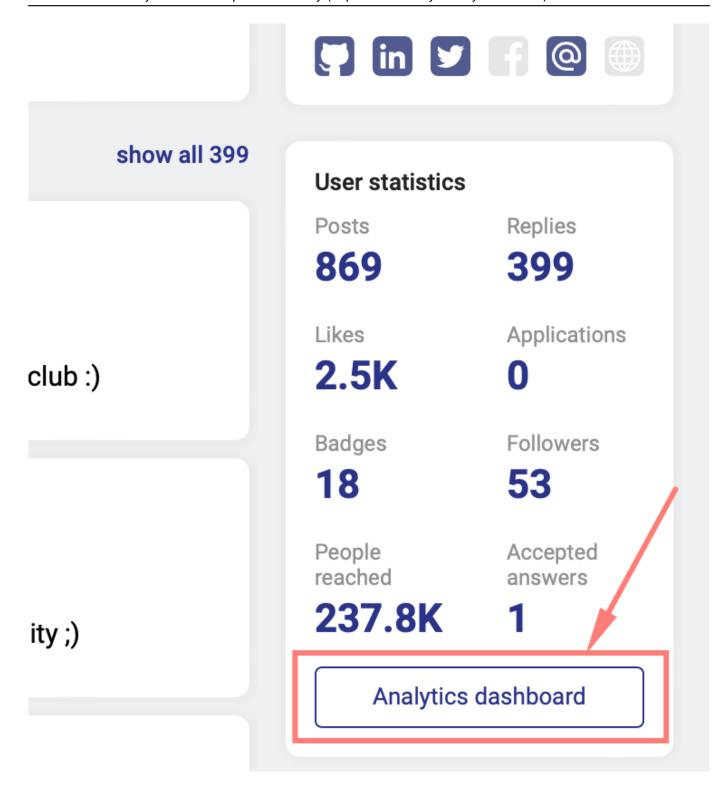
In addition, now you can easily find out which of your posts are the most popular (viewed/discussed/liked) for different time periods (week/month/all time).



To access this Analytics Dashboard, you need to hover your mouse over your profile picture (or click on the arrow down near it) and click on Dashboard:



or go there through the statistics block on your profile page:



We hope you like this addition to the functionality;)

Share your thoughts about it in the comments section and stay tuned for more updates!

**#Developer Community Official** 

Source URL: https://community.intersystems.com/post/new-online-analytics-dashboard-community-members